

# **WEIDER METAL AUSTRALIA**

Forward innovation

Stainless Steel 2D Conceal Glass Hinge



2DX-100-SSS
Stainless Steel 2D Concealed
Glass Hinge

WEIDER securing solution are not just about safety & functionality. It provides quality & elegance, practically used in any exterior & interior application.



# 2DX-100

# 2D Adjustable Stainless Steel Concealed Glass Hinge

#### International Patent Registered



WEIDER 2DX Stainless Steel Adjustable Concealed Glass Hinge is designed for modern day hinge system. 2DX Adjustable Concealed Hinge offers 2 dimensional adjustability as well as maintainance free bearing to cover a wide range of residential and commercial applications.

WEIDER enhanced its 2D concealed hinge with their patent mechanisim to ensure zero drop-outs as well as fine craftsmanship which offers users with graceful and quiet operations.


#### **Features and Specifications**

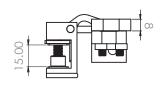
Concealed Hinge suitable for frameless glass or narrow stiled semi framed doors applications

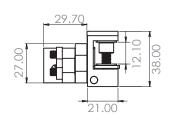
- Stainless Steel 2D concealed hinge to provide high corrosion resistance
- Loading up to 100KG with 2 hinges
- Glass thickness up to 12mm
- Maintenance-free bearings
- Non-handing design
- Single Action Opening
- Anti Drop-out Patented mechanism
- · 2-Dimensional adjustability
  - Top Adjustment: 3mm
  - Bottom Adjustment: 3mm
  - Left Adjustment: 1.5mm
  - Right Adjustment:1.5mm
- Meets Fire Rated requirements
- Meets requirement of BS EN1935; 200,000 cycles

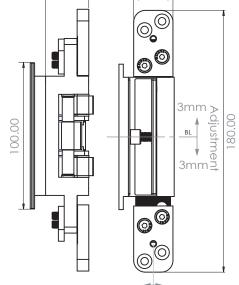
#### Optional accessories:

- Stainless Steel Cover cap
- Metal Door Fixing Screws









Designed & Manufactured by Weider Metal Australia

#### **GUARANTEE**

**WEIDER** 2DX Stainless Steel Concealed Hinge are guaranteed for long-term use with **1 year** from date of manufacture against any defects in material or workmanship. Defective products will be replaced with a new unit; but no claims for damage incurred or work done thereon will be allowed. This guarantee is void if the product has been subjected to misapplication or abuse.





1.5mm 1.5mm





# 2DX-100-SC

# 2D Adjustable Stainless Steel Concealed Glass Hinge with Adjustable Self Closing Function

International Patent Registered



WEIDER 2DX Stainless Steel Adjustable Concealed Glass Hinge is designed for modern day hinge system. 2DX Adjustable Concealed Glass Hinge offers 2 dimensional adjustability as well as maintainance free bearing to cover a wide range of residential and commercial applications.

WEIDER further enhanced 2D concealed glass hinge with adjustable self closing patented mechanisim to allow users to adjust to their desired closing speed.


#### **Features and Specifications**

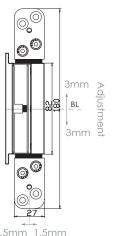
Concealed Glass Hinge suitable for frameless glass or narrow stiled semi framed doors applications

- Stainless Steel 2D concealed hinge to provide high corrosion resistance
- Loading up to 100KG with 2 hinges
- Glass thickness up to 12mm
- Maintenance-free bearings
- Non-handing design
- Single Action Opening
- Self closing angle: 90 Degrees
- Constant speed of closing
- Adjustable closing speed
- Anti Drop-out Patented mechanism
- 2-Dimensional adjustability
  - Top Adjustment: 3mm
  - Bottom Adjustment: 3mm
  - Left Adjustment: 1.5mm
  - Right Adjustment:1.5mm
- Meets Fire Rated requirements
- Meets requirement of BS EN1935; 200,000 cycles

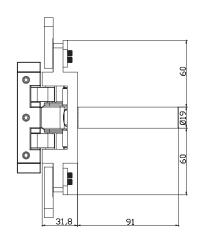
#### Optional accessories:

- Stainless Steel Cover cap
- Metal Door Fixing Screws









Designed & Manufactured by Weider Metal Australia

#### **GUARANTEE**

WEIDER 2DX Stainless Steel Concealed Hinge are guaranteed for long-term use with 1 year from date of manufacture against any defects in material or workmanship. Defective products will be replaced with a new unit; but no claims for damage incurred or work done thereon will be allowed. This guarantee is void if the product has been subjected to misapplication or abuse.







# 2DX-100-HO

# 2D Adjustable Stainless Steel Concealed Glass Hinge with Adjustable Hold Open Function

### International Patent Registered



WEIDER 2DX Stainless Steel Adjustable Concealed Glass Hinge is designed for modern day hinge system. 2DX Adjustable Concealed Glass Hinge offers 2 dimensional adjustability as well as maintainance free bearing to cover a wide range of residential and commercial applications. WEIDER further enhanced 2D concealed glass hinge with adjustable hold open function patented mechanisim to allow users to adjust to their desired opening angle.


#### **Features and Specifications**

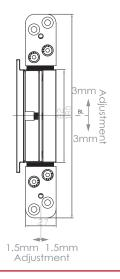
Concealed Glass Hinge suitable for frameless glass or narrow stiled semi framed doors applications

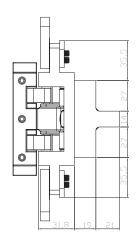
- Stainless Steel 2D concealed hinge to provide high corrosion resistance
- Loading up to 100KG with 2 hinges
- Glass thickness up to 12mm
- Maintenance-free bearings
- Non-handing design
- Single Action Opening
- Adjustable Hold open angle 70-85 Degrees
- Anti Drop-out Patented mechanism
- 2-Dimensional adjustability
  - Top Adjustment: 3mm
  - Bottom Adjustment: 3mm
  - Left Adjustment: 1.5mm
  - Right Adjustment:1.5mm
- Meets Fire Rated requirements
- Meets requirement of BS EN1935; 200,000 cycles

#### Optional accessories:

- Stainless Steel Cover cap
- Metal Door Fixing Screws







Designed & Manufactured by Weider Metal Australia

#### **GUARANTEE**

**WEIDER** 2DX Stainless Steel Concealed Hinge are guaranteed for long-term use with **1 year** from date of manufacture against any defects in material or workmanship. Defective products will be replaced with a new unit; but no claims for damage incurred or work done thereon will be allowed. This guarantee is void if the product has been subjected to misapplication or abuse.



